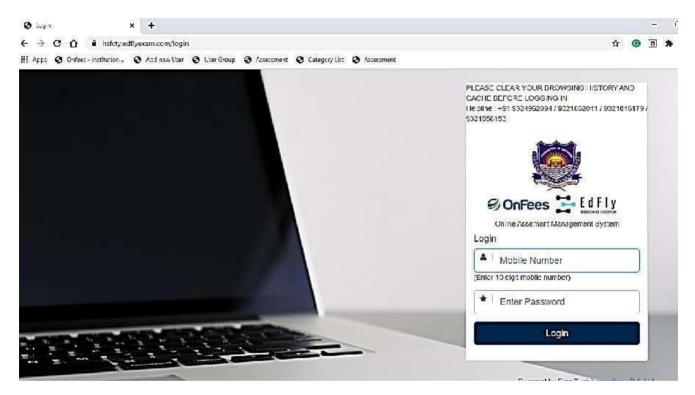
## **Student Manual for Online Exam:**

**Step 1** Go to Exam link: <u>asfc.edflyexam.com</u>

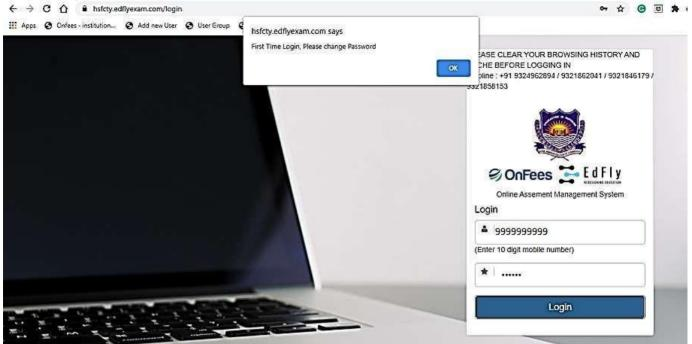
## Step 2

You will be redirected to Exam login page



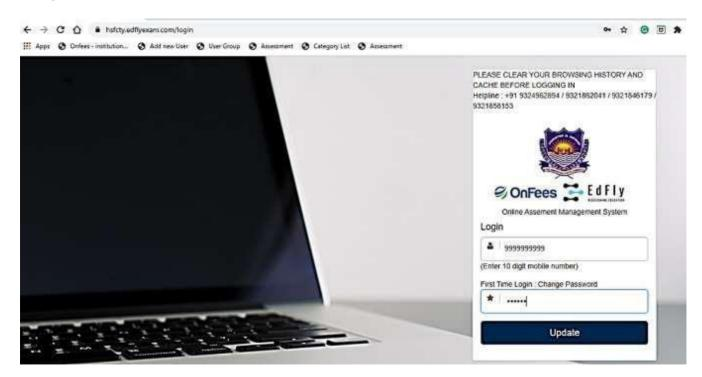
# Step 3

Login with your registered Mobile number and Password as <u>123456 (This is one time</u> <u>Password)</u>



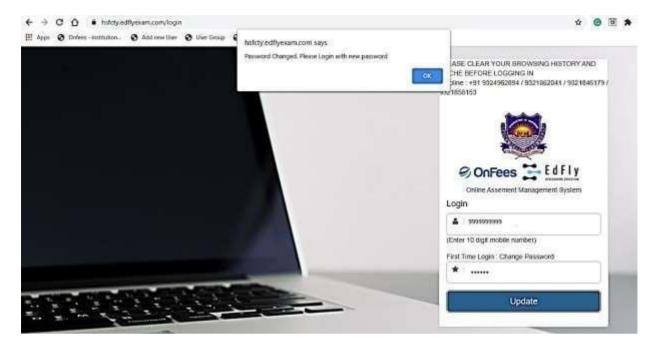
## Step 4

You are required to change the password and set the new password which you will be using for all the exams.



## Step 5

Once you have set your new password, you are required to login again with that new password which is set by you as mentioned in step3



#### Step 6

After you have logged in to the exam portal you will have the access to give your respective exams. Click on Attempt to start with the exam.

EdFly Learn	Assessment +	Result	Logout	Helpline : +91 8104502268 / +91 9324962895 / +91 22 49708768	Student Name : Khilin Satra PRN No :	

Assessment

₽.	<b>P</b>	₽
Cost And Management Account SEM-I ATKT	Strategic Management (ATKT Exam SEM-I)	MOCK TEST (MCOM ATKT SEM I/II/III)
Duration (in min.) 60	Duration (in min.) 60	Duration (in min.) 60
✓ No. of Questions: 25	✓ No. of Questions: 25.	✓ No. of Questions: 10
✓ Allow Maximum Attempts: 1	✓ Allow Maximum Attempts: 1	✓ Allow Maximum Attempts: 5
Attempt	Attempt	Attempt

Powered by EasyTech Innovations Pvt. Ltd.

#### Step 7

New window will open and you will see instructions before your exam starts and at the end of instructions you will see start assessment link. It will get activated only at the time of your exam. For e.g. if your exam is between 11am-12pm then this link will be get activated at 11am onwards. Click on start Assessment and your exam will start.

Coldman and Coldman an	
Attempt Assessment	
Assesament Name	Cost And Management Account SEM-I ATKT
Description	
Start Date (Assement can be attempted after this date. YYYY-MM-DD HH:ILSS }	2020-09-22 14:00:00
End Date (Assement can be attempted before this date. eg. 2017-12-31 23:59:00 )	2020-09-22 14:20:00
Duration (in min.)	60
Allow Maximum Attempts	1
No Of Questions	25
Total Marks	50

## Step 8

After you click on Start assessment your exam & Timer will start.

As you see once you start answering boxes on your right starts changing colours.

You can give answers and **CLICK ON SAVE & NEXT**. You can go back to any question during exam time and edit your previous answer. You can mark your question if you want to review later.

Question 3)	How many days do we have in a week?	Questions
		15 16 17 18 19 20 21
		22 23 24 25 26 27 28
		29 30
AO.	SEVEN	
28.00		
ER 单	SIX	Antwents
	SIX FIVE	Answered.

Mock TY Tes	THEMATICS Mook ENGLISH Mook	Time left: 00:35:06
Question 25)	He all of them.	Questions   1 2 3 4 5 6 7   6 9 10 11 12 13 14   15 16 17 18 19 20 21   22 23 24 25 25
ĄO	went	Activered
BJO	listened	LIAciswand
<b>G</b> O	spoke	Review-Later (RL)
BO	wanted	Not-wisited
ee Latter Back	Submit Exam	Powered by EasyTech Innovations Pvt. Ltd.
nce you click o	n submit tab it will ask you again to recor	nfirm.
Mock TY Tes	n submit tab it will ask you again to recor	nfirm.
nce you click o Mock TY Ter	n submit tab it will ask you again to recor	nfirm. Time left: 00:31:46 ••
nce you click o Mock TY Ter	n submit tab it will ask you again to recon t ATHERMANCS MOON ENGLISH Mock Do you really want to submit this Asses	nfirm. Time left: 00:31:46 ••
nce you click o Mock TY Ter	n submit tab it will ask you again to record at ATHEMATICS Mook PACLISH Mock Do you really want to submit this Asses Cencel Court Court	nfirm. Time left: 00:31:46 **
AIO AIO AIO AIO AIO AIO AIO AIO AIO AIO	n submit tab it will ask you again to record t ATHEMATICS Mool PACLISH Mool Do you really want to submit this Asses Cencel Court Fain Medoni Fain Spoke	nfirm. Time left: 00:31:46 **
nce you click o Mock TY Tes C X Mock M	n submit tab it will ask you again to record at ATHERMATICS Mook PROCLISH Mock Do you really want to submit this Assess Control Liann Went Isterned	nfirm. Time left: 00:31:46 ••

Powered by EasyTech Innovations Pvt. Ltd.

And on last question you will see **SUBMIT EXAM** tab.

Finder Later Back

Click on Submit Exam and your exam will get submitted. ALL THE BEST!

Submit Exem